Second Quarter 2016 Earnings Presentation

July 29, 2016

Capital Product Partners L.P.



www.capitalpplp.com



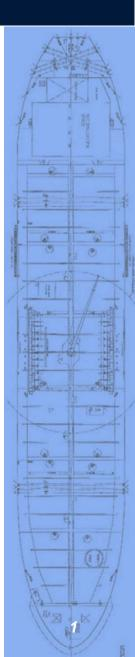


Forward Looking Statements

This presentation contains forward-looking statements (as defined in Section 21E of the Securities Exchange Act of 1934, as amended) which reflect CPLP's management's current assumptions and expectations with respect to expected future events and performance. The statements in this presentation that are not historical facts, including, among other things, cash generation, our ability to repay external debt, future earnings, our expectations regarding employment of our vessels, redelivery dates and charter rates, fleet growth, as well as market and charter rate expectations, charterer's performance, and our expectations or objectives regarding future distribution amounts, cash reserves our ability to pursue growth opportunities and grow our distributions and annual distribution guidance, may be forward-looking statements (as such term is defined in Section 21E of the Securities Exchange Act of 1934, as amended). These forward-looking statements involve risks and uncertainties that could cause actual results to be materially different from those expressed or implied in the forward-looking statements.

Factors that could cause actual results to be materially different include those set forth in the "Risk Factors" section of our annual report on Form 20-F filed with the U.S. Securities and Exchange Commission. Unless required by law, we expressly disclaim any obligation to update or revise any of these forward-looking statements, whether because of future events, new information, a change in our views or expectations, to conform them to actual results or otherwise. We assume no responsibility for the accuracy and completeness of the forward-looking statements. We make no prediction or statement about the performance of our units.

For more information about the Partnership, please visit our website: www.capitalpplp.com





Second Quarter 2016 Highlights

- Cash distribution for 2Q2016 of \$0.075 per common unit and \$0.21375 per class B unit.
- 2.1x common unit distribution coverage after accounting for the \$14.6 million in capital reserves and the Class B unit distributions.
- Net income for 2Q2016: \$14.9 million.
- Agreed with Hyundai Merchant Marine ('HMM') a 20% reduction of the charter hire rate until end 2019 for the five vessels currently employed with HMM as part of its restructuring process. The Partnership will receive 4.4 million HMM common shares as compensation for the charter-hire loss.
- M/T 'Miltiadis M II' and M/T 'Amore Mio II' commenced their dry-docking in 2Q2016. Expected to be completed in 3Q2016.
- M/T 'Miltiadis M II' and M/T 'Amore Mio II' employed with CMTC for 10-12 months.
- Average remaining charter duration 5.9 years with 94% charter coverage for 2016 and 75% charter coverage for 2017.

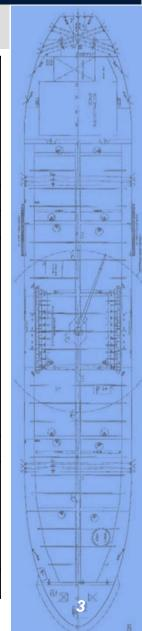




Statements Of Comprehensive Income

(\$ In Thousands)

	For the Three- Month Period Ended June 30, 2016	For the Three- Month Period Ended June 30, 2015
Revenues	\$52,419	\$37,216
Revenues – related party	8,485	17,297
Total Revenues	60,904	54,513
Expenses:		
Voyage expenses	2,160	1,367
Voyage expenses – related party	88	117
Vessel operating expenses	15,972	14,824
Vessel operating expenses – related party	2,685	2,908
General and administrative expenses	1,456	1,336
Depreciation & amortization	17,937	15,038
Operating income	20,606	18,923
Other income (expense), net		
Interest expense and finance cost	(5,962)	(4,829)
Other income	229	15
Total other expense, net	(5,733)	(4,814)
Partnership's net income	\$14,873	\$14,109





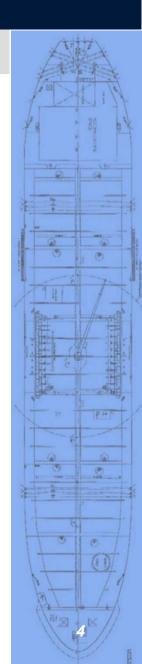
Operating Surplus For Calculation Of Unit Distribution

(\$ In Thousands)

	For the Three-Month Period Ended June 30, 2016		Period	ree-Month Ended 31, 2016
Net income		\$14,873		\$12,102
Adjustments to net income				
Depreciation and amortization (1) Amortization of above market acquired	18,423		18,265	
charters and straight line revenue adjustments	3,305		2,404	
OPERATING SURPLUS PRIOR TO CAPITAL RESERVE AND CLASS B PREFERRED UNITS DISTRIBUTION		\$36,601		\$32,771
Capital reserve		(14,644)		(14,644)
Class B preferred units distribution		(2,775)		(2,775)
ADJUSTED OPERATING SURPLUS		\$19,182		\$15,352
Increase in recommended reserves		(9,968)		(6,138)
AVAILABLE CASH		\$9,214		\$9,214

Common Unit Coverage: 2.1x

⁽¹⁾ Depreciation and amortization line item includes the following components: Vessel depreciation and amortization; and amortization of deferred financing costs and equity compensation expense.







(\$ In Thousands)

	As Of <u>June 30, 2016</u>	As Of <u>December 31, 2015</u>
Assets		
Total Current Assets	66,805	99,824
Total Fixed Assets	1,369,854	1,333,657
Other Non-Current Assets	120,531	122,394
Total Assets	\$1,557,190	\$1,555,875
Liabilities and Partners' Capital		
Total Current Liabilities	\$57,125	\$61,246
Total Long-Term Liabilities	578,887	556,809
Total Partners' Capital	921,178	937,820
Total Liabilities and Partners' Capital	\$1,557,190	\$1,555,875

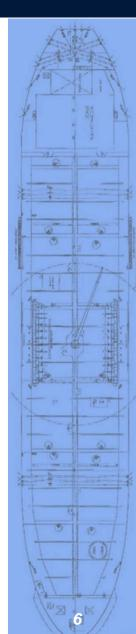
Low Leverage: Net Debt⁽¹⁾/Capitalization: 34.6%



HMM Restructuring

- HMM successfully concluded an out of court restructuring agreement with its creditors and vessel owners and signed an MOU to join the '2M Alliance' (Maersk Line and MSC) from April 2017 onwards.
- As part of the restructuring plan, CPLP agreed a charter rate reduction of 20% to \$23,480 gross per day for its five containers chartered to HMM from July 18, 2016 to December 31, 2019. Charter rate to be restored thereafter to \$29,350 gross per day until charter expiration in 2024/2025.
- The Partnership will receive 4,398,910 HMM shares as compensation for the charter hire loss, which will be freely tradeable on the Stock Market Division of the Korean Exchange from August 5, 2016 onwards.

CPLP CONTAINER VESSELS CHARTERED TO HMM							
VESSEL NAME	CAPACITY	BUILT	REVISED GROSS	CHARTER RATE			
VESSEL NAIVIE	CAPACITY	BUILI	18/JUL/16 - 31/DEC/19	1/JAN/2020 - 2024/2025			
HYUNDAI PRESTIGE	5,023 TEU	2013	\$23,480	\$29,350			
HYUNDAI PRIVILEGE	5,023 TEU	2013	\$23,480	\$29,350			
HYUNDAI PLATINUM	5,023 TEU	2013	\$23,480	\$29,350			
HYUNDAI PREMIUM	5,023 TEU	2013	\$23,480	\$29,350			
HYUNDAI PARAMOUNT	5,023 TEU	2013	\$23,480	\$29,350			

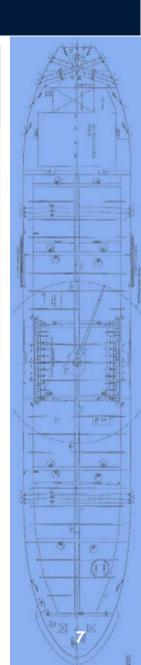




Fleet Developments

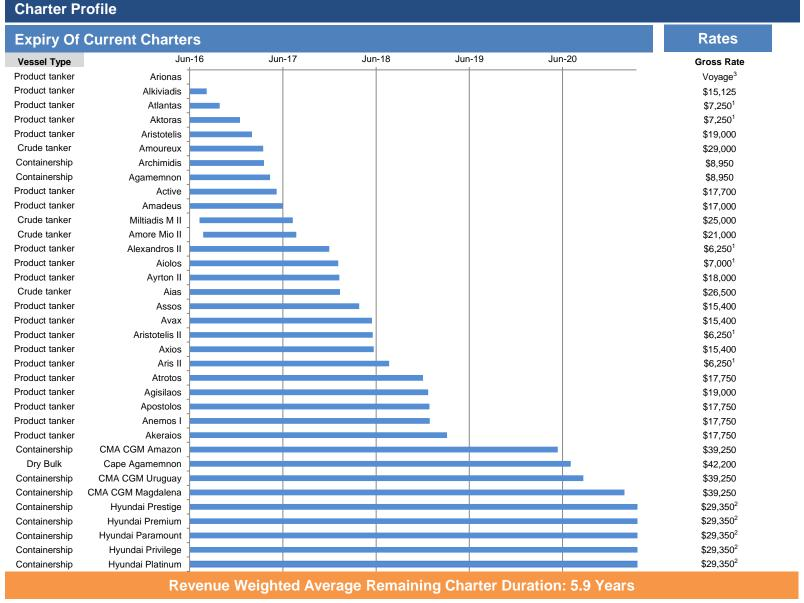
Name	DWT	Built	Gross Rate (Per Day)	Charterer	Earliest Charter Expiry
M/T Miltiadis M II	162,397	2006	\$25,000	CAPITAL MARITIME & TRADING CORP	June 2017
M/T Amore Mio II	159,982	2001	\$21,000	CAPITAL MARITIME & TRADING CORP	June 2017
M/T Agisilaos	36,760	2006	\$19,000	Flopec	November 2018

- Fixed the M/T Miltiadis M II and the M/T Amore Mio II to our sponsor, Capital Maritime, for 10-12 months at \$25,000 and \$21,000 gross per day, respectively.
- Replaced the M/T Arionas with the M/T Agisilaos under the charter to Flopec at \$19,000 per day gross, as the M/T Arionas is scheduled to undergo its special survey by November 2016.





Strong Charter Coverage At Attractive Rates

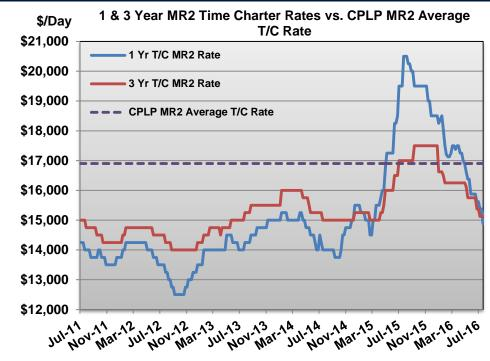


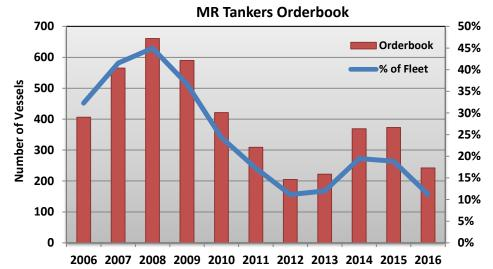
¹ Bareboat. ² \$23,480 applies for 18 July 2016 - 31 Dec 2019. ³ Voyage employment until vessel passes special survey.



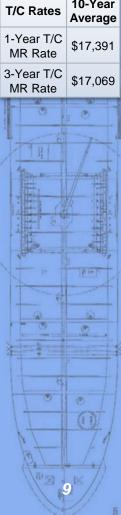
Product Tanker Market Overview

- MR spot charter rates weaker in 2Q2016 vs. 1Q2016.
- Market driven lower by softer demand and increasing vessel supply:
- High product inventories limiting imports.
- Lack of arbitrage opportunities.
- Increased vessel deliveries: 6.1% y-o-y net fleet growth as at the end of the quarter.
- Strong U.S. product exports and firm Latin America demand supported rates.
- Active period market, but rates at lower levels as a result of the softer spot market.
- Demand and supply dynamics expected to gradually improve on the back of:
 - Limited new contracting activity with only 5 MRs ordered in 1H2016.
 - Orderbook for MR tankers at 11.2% of total fleet, lowest since 2000.
 - Structural reforms in China's refining sector and refinery capacity expansion East of Suez boosting product trade.
- Overall, product tanker dwt demand projected to grow by 3.8% in 2016.
- High slippage of 26% (1H/2016).





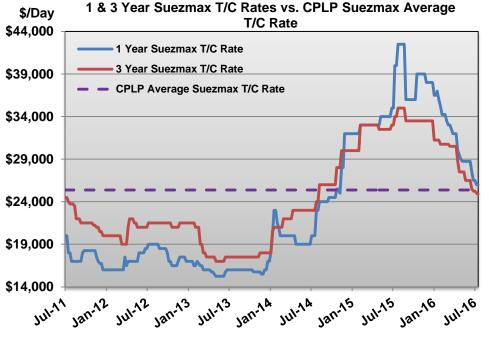


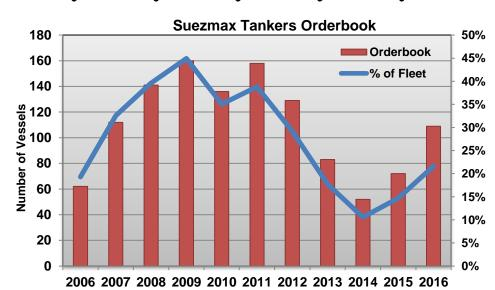


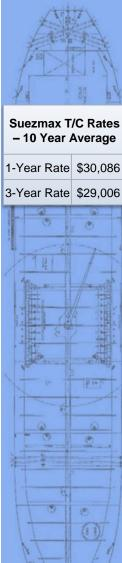


Suezmax Tanker Market Overview

- Softer Spot Suezmax market in 2Q2016 due to seasonally weaker demand.
- Chartering activity also negatively affected by oil supply disruptions in Nigeria.
- Increased supply adding pressure on the market – 56 crude vessels deliveries in 1H/2016 vs. 36 in 1H2015.
- Rising crude exports from Iran and \$19,000 firm Chinese demand supported the market.
- Lower demand for period business due to weaker spot rates.
- World oil demand growth estimated at 1.4 mb/d in 2016, according to the IEA.
- Suezmax tanker orderbook through 2019 corresponding to 21.6% of current fleet.
- Limited new ordering: 6 Suezmax new orders in 1H/2016 vs 23 in 1H2015.
- High slippage at 37% (1H/2016).









Distribution Guidance

Established in 1Q2016 quarterly capital reserve of \$14.6 million, to provide for debt repayments between 2016-2018:

(in \$millions)	Debt amortization (full year)					
Credit Facility	2016	2017	2018	2019	Thereafter	
HSH (2007 credit facility)	-	13.0	51.9	121.1	-	
HSH (2008 credit facility)	-	9.2	36.8	135.6	-	
Credit Agricole (2011 credit facility)	-	1.0	13.0	-	-	
ING (2013 credit facility)	17.4 ⁽¹⁾	17.4	17.4	17.4	155.6	
Total	17.4	40.6	119.1	274.1	155.6	

γ \$177.1 million


- Successful restructuring of HMM is expected to translate into solid common unit distribution coverage going forward after accounting for the capital reserve.
- Potential for upward revision of distribution guidance if:
 - Improved access to capital markets
 - Refinancing our debt obligations under favorable terms
 - Accretive transactions expanding our asset base and increasing the long-term distributable cash flow of the Partnership



CPLP Dropdown Opportunities

OPTIONAL VESSELS (CPLP HOLDS RIGHT OF FIRST REFUSAL)						
VESSEL NAME	TYPE	CAPACITY	(EXPECTED) DELIVERY	YARD	NOTE	
AMOR	ECO IMO II/III CHEMICAL/PRODUCT	50,000 DWT	SEP-2015	SAMSUNG		
ATHLOS		50,000 DWT	JAN-2016	SAMSUNG	FACILITY WITH DROPDOWN	
ALKAIOS		50,000 DWT	APR-2016	SAMSUNG	OPTION INTO CPLP AT 50% LTV AND 2 YEARS NON AMORTIZING	
ANIKITOS		50,000 DWT	JUN-2016	SAMSUNG	PERIOD	
ARCHON	TANKER	50,000 DWT	OCT-2016	SAMSUNG		
AMFITRION	-	50,000 DWT	DEC-2016	SAMSUNG		
AISON		50,000 DWT	JAN-2017	SAMSUNG		
AGON		50,000 DWT	FEB-2017	SAMSUNG		

OTHER CMTC CONTROLLED DROPDOWN CANDIDATES							
VESSEL NAME	TYPE	CAPACITY	(EXPECTED) DELIVERY	YARD	NOTE		
MILTIADIS JUNIOR	ECO CRUDE TANKER	320,000 DWT	JUN-2014	sws			
APOLLONAS		300,000 DWT	JAN-2016	DAEWOO			
ATROMITOS		300,000 DWT	APR -2016	DAEWOO	FACILITY WITH DROPDOWN OPTION INTO CPLP AT 50% LTV AND NON AMORTIZATION UNTIL THE END OF MARCH 2018		
ARISTAIOS		112,800 DWT	DEC-2016	DAEHAN	5 YEAR CHARTER		
ARISTOKLIS		112,800 DWT	JAN-2017	DAEHAN	5 YEAR CHARTER		
AISOPOS II	ECO CONTAINER	2,000 TEU	AUGUST 2016	STX/COSCO DALIAN			





Capital Product Partners L.P.



